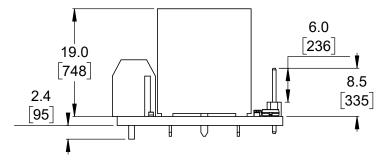
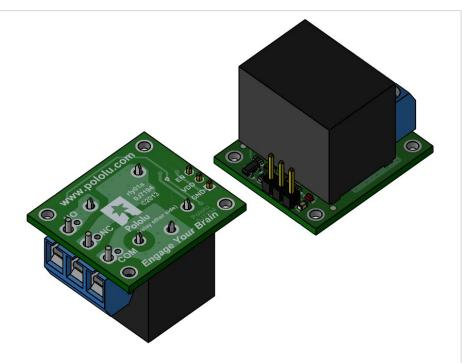


Board dimensions (top view) (with included through-hole components) Scale 3:2

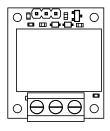


Long profile (with included through-hole components) 3 Scale 3:2

- 1. To get the specified scale, select 100% in print settings.
- Drill location tolerance: ±0.1 [±5].
- 2. Board edge tolerance: ±0.3 [±10].



Isometric view (with included through-hole components) Scale 3:2



Top view (actual size) (with included through-hole components) Scale 1:1

https://www.pololu.com/product/2480		
Name:		Item number:
Pololu Basic SPDT Relay Carrier with Relay (Assembled) Drawing date: Dev code:		2480-2483
		PPOIOIU
24 May 2022	rly01a	MI OIOIO
Units: mm Ma	erial:	Robotics & Electronics © 2022 Pololu Corporation